HEM

BX one

PRODUCT INTRODUCTION

Neptune BX one is an innovative fixture that uses a unique X-ray design to create an infinitely beam effect. 120W laser light source, 135mm large light aperture, 1.2° beam Angle , illuminance up to 120000lux at 20m. strong and sharp beam. equipped with rich gobos and prisms that can support various lighting effects. Professional CMY color mixing system help to switch the colors extremly smooth. Infinite X rotating effect, create 3D fantasy atmosphere. Using new aviation aluminum cover, lightweight only 21kg, IP66 protection perfect for indoor and outdoor. Suitable for urban landscape lighting, concerts, indoor performances and other applications.



PRODUCT PARAMETERS

Optical system	Appearance	Electrical Specs
----------------	------------	------------------

Light source	120W LASER	Size	330*222*518mm	Voltage	AC100-240,50/60Hz
Luminous flux	3300lm	Weight	21KG	Max.Power	200W
Lens diameter	135mm	casting	Die casting magnesium aluminum	Power Connection	Power input and output
Angle	1.2° (20m @ 120,000lx)	Color	Black	Signal socker	3pin or 5pin in and out

Control System

Pan/Tilt rotation	Infinite Pan, Tilt 270° (8-16 bit)	Channel mode	BASIC(19CH)、STANDARD(23CH)、EXTEND(25CH
dimming	Opera dimming effect (0-100% 24Bit dimming)	Control protocol	DMX512、RDM、W-DMX(optional)、NFC
Cooling system	Forced convection		

Effect synthetic system

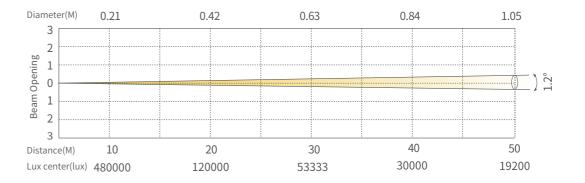
Functional effect Display control, custom mode, 0-25Hz stobe

Rotation gobo	12 rotation gobos	prism	one 24 facet prism +one 6 linear prism, can be overlayed
Colors	1 color wheel, 19 color + white, rainbow water effect	Frost	one frost + one rainbow color wheel
CMYK	CMY + CTO		

Certification

Work Enviro	Work Environment		
Ambient Temp	-20°C-45°C		
IP Rated	IP66		

ILLUMINANCE AT DISTANCE



ROTATION GOBO



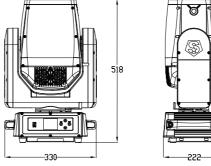
Colors

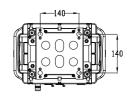


CMY



DIMENSIONS





ACCESSORIES (Accessories not included unless otherwise stated)

